# Global Tactical Asset Allocation Quarterly Fact Sheet

AN AFFILIATE OF DEMARCHE ASSOCIATES, INC.

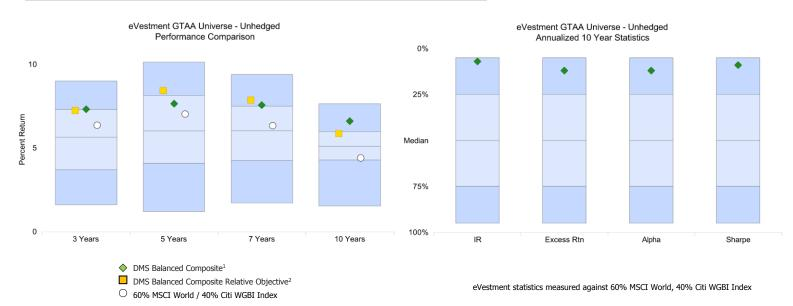
Q4 | December 31, 2017

**OVERVIEW:** GTAA provides a dynamic global "manager of managers" strategy utilizing quantitative and fundamental analysis to actively shift assets around a custom benchmark. We believe that different economies create different investment markets, and changing markets impact leadership of various assets and styles. DMS exploits these inefficiencies and mispricing to deliver improved, diversified, risk-adjusted results through multiple alternative alpha sources. The strategy is long-only and does not employ leverage or proprietary products.

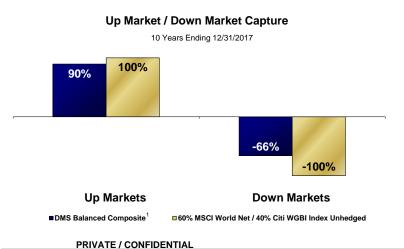
### **BALANCED COMPOSITE PERFORMANCE**

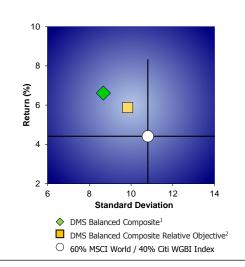
Annualized Returns									Calendar Year Returns							
		QTR	1 Year	3 Years	5 Years	7 Years	10 Years	2016	2015	2014	2013	2012	2011	2010	2009	
•	DMS Balanced Composite <sup>1</sup>	3.9	15.9	7.3	7.7	7.6	6.6	7.5	-0.8	4.2	12.3	10.9	3.9	11.1	22.4	
	DMS Balanced composite Rel. Obj. <sup>2</sup>	3.2	14.1	7.2	8.4	7.9	5.9	8.3	-0.2	5.7	15.1	12.2	0.9	13.2	21.4	
_	Median - eVestment GTAA Universe Unhedged	3.7	16.2	5.6	6.0	6.0	5.1	5.9	-3.0	3.4	10.4	11.4	-1.4	11.5	22.7	
	60% MSCI World / 40% Citi WGBI Index	3.7	16.2	6.4	7.0	6.3	4.4	5.3	-1.7	2.8	13.5	10.2	-0.6	9.5	18.7	
	Value Added vs. 60% MSCI World / 40% Citi WGBI Index <sup>3</sup>	0.2	- 0.3	1.0	0.6	1.2	2.2	2.2	0.9	1.4	-1.3	0.8	4.5	1.6	3.7	

#### **PEER COMPARISONS**



## **RISK-ADJUSTED RESULTS** (LAST 10 YEARS)



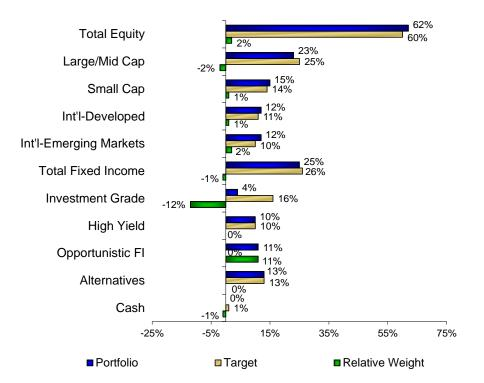


# **Global Tactical Asset Allocation Quarterly Fact Sheet**

Q4 | December 31, 2017

### **MODEL PORTFOLIO \***

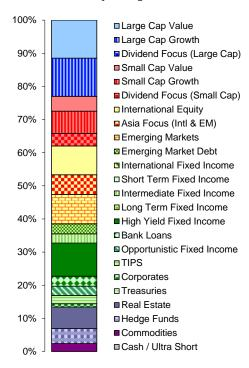




#### **Current Allocation**

33 Underlying Investment Products

- 29 Actively managed
- Passively managed

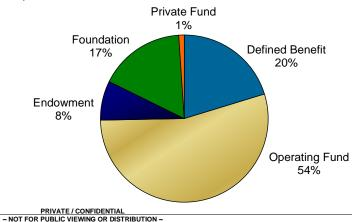


#### FIRM INFORMATION

#### **Assets Under Management**

- 20 fully discretionary portfolios

- \$346 Million



#### Investment Team

Tim Marchesi, CFA / CIO / Portfolio Manager Christina Danner, CFA / Portfolio Manager Jim Dykstal, CFA / Portfolio Manager

Contact: Thomas C. Woolwine, President (913) 981-1345

twoolwine@demarche.com

DMS Balanced Strategy model portfolio represents a diversified portfolio that is tactically managed.

DMS Balanced Composite includes fully discretionary diversified accounts utilizing a manager of managers approach with targeted total equity allocations of 37.5% to 72.5%. Due to the nature of our multi-asset class, multi-manager, custom approach to portfolio construction, client guideline restrictions and other factors, there is some dispersion for the returns of accounts included in this composite. Individual client relative objectives may differ from the composite's relative objective. The inception date is September 1, 2003 and results are reported in US Dollars. The returns presented are gross of DMS fees. All reported returns reflect the reinvestment of dividends, interest and other earnings. A client's return will be reduced by the management fees and any other expenses incurred in the management of an account. Investment advisory fees are described in Part II of DMS' Form ADV. Past performance is

not a guarantee of future results.

The Composite Relative Objective is a weighted benchmark comprised of 25% Russell 1000, 10% Russell 2000, 15% MSCI EAFE, 5% MSCI Emerging Markets, 32% Bloomberg Barclay Aggregate, 6% Merrill Lynch High Yield, 2% 3-month T-Bill and 5% NCREIF-ODCE.

<sup>3</sup>Numbers may not foot due to rounding